


### The Plan

# The Accessibility Self Evaluation and Transition Plan is:

A plan that identifies and documents how parks can be improved to ensure visitors with disabilities can enjoy equal access to all park programs



### **The Process**





**Assess** 







**Identify** 

Identify key park

experiences and areas

Conduct on site assessments

**Outreach** 

Conduct project outreach to stakeholders

**Make Contacts** 

Establish contacts with disability communities

**Public Review** 


Solicit public review and comment on the plan



### **About our sites**

We looked at the following sites and evaluated them for accessibility

- Klondike Gold Rush Visitor Center
- Outdoor Recreation
   Information Center in REI
   Seattle flagship store
- Bainbridge Island Japanese American Exclusion Memorial
- Pioneer Square's Trail to Treasure
- Trails & Rails Program aboard Amtrak Trains



### **Process Goals**



#### **Identify Barriers**

Document existing physical and programmatic barriers to accessibility for people with disabilities



#### **Implement Upgrades**

Provide an effective approach for upgrading facilities, services, activities, and programs



#### **Provide Access**

Instill a culture of universal access

### **Products**





A draft plan that identifies accessibility barriers




#### Draft Plan: Improvements

A draft plan that offers recommendations for improvements



## Implementation Strategy

An implementation strategy for accessibility improvements













# **Noteworthy Needs**

- Alternative formats of interpretive and outreach materials
- Information describing the physical conditions that exist when travelling to and within the park areas
- Exhibit improvements to eliminate difficult-to-read fonts and protruding physical features

### Goals

#### **Short Term**

- Stakeholder review of plan and feedback
- Establish new relationships in the accessibility community
- Enhance staff accessibility awareness and training
- Remove physical barriers to improve access to resources at info counters

#### **Next Few Years**

- Continue development of visitor center audio description and tour
- Improve signage and other resources to highlight accessible programs and services
- Improve exhibit labels
- Create accessible parking areas

#### **Longer Term**

- Infrastructure improvements (e.g., pedestrian access routes, restrooms, visitor seating)
- Visitor center exhibit design to improve readability, provide tactile experiences, and eliminate physical barriers





# How you can help

Let us know what you think!

Please review and provide input to the Klondike Gold Rush National Historical Park Accessibility Self-evaluation and Transition Plan by Aug. 31, 2020 at the following link:

https://parkplanning.nps.gov/KLSE-SETP