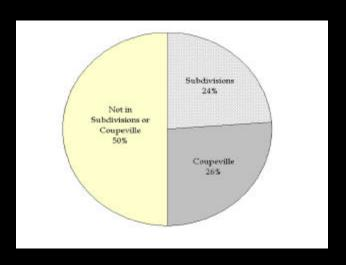
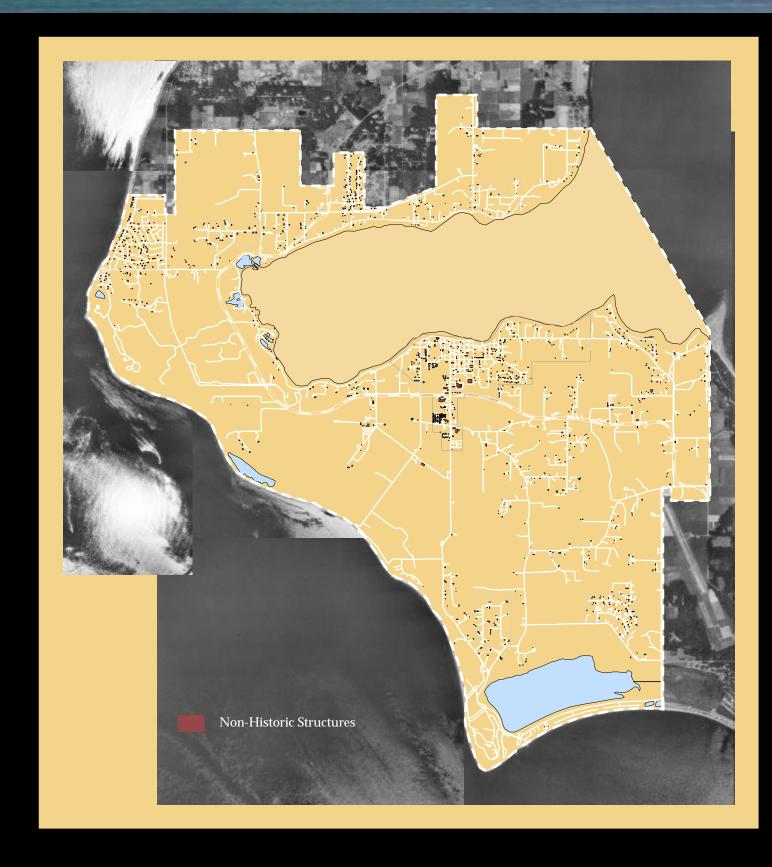


Non-Historic Structures	3089 (90%)
Historic Structures	344 (10%)
All Structures	3433 (100%)
Spatial Distribution of Buildings in 2000	
Buildings in Subdivision	s 819 (24%)
Buildings in Coupeville	889 (26%)
Remaining Buildings	1725 (50%)



Three hundred and three historic buildings are not in Coupeville or in subdivisions. Three historic buildings are in subdivisions with 38 historic buildings in Coupeville.

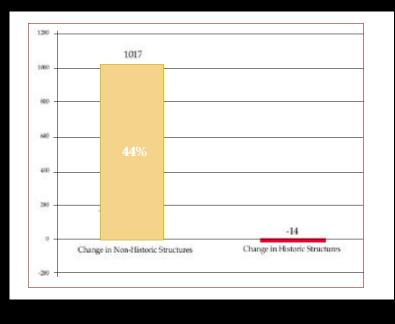
Ebey's Landing National Historical Reserve



Gains in Non-Historic Structures 1017 Total Non-Historic Structures 3089

Non-historic buildings from 1983 to 2000 increased by 44%.

Net Gain / Loss of the Number of Structures from 1983 to 2000



Ebey's Landing National Historical Reserve